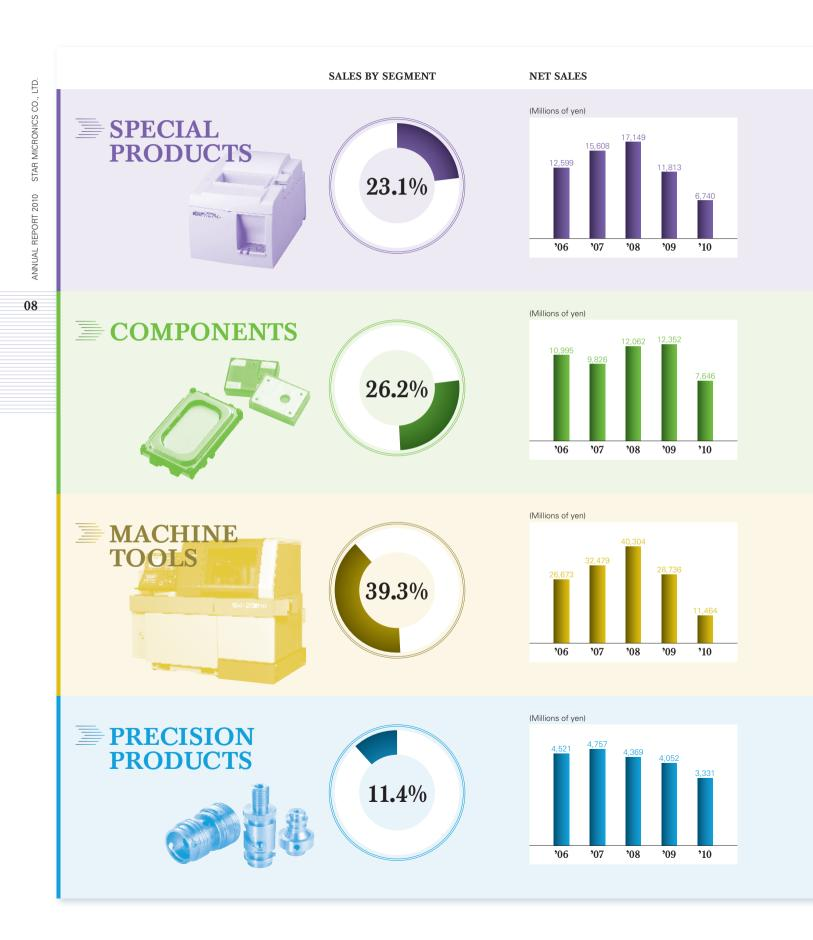
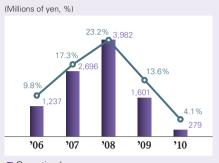
## **BUSINESS REVIEW**



09

## OPERATING (LOSS) INCOME & OPERATING INCOME RATIO



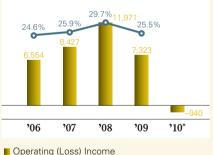
Operating Income
Operating Income Ratio

(Millions of yen, %)



Operating (Loss) Income
Operating Income Ratio\*

(Millions of yen, %)



Operating (Leos) information
Operating Income Ratio\*

(Millions of yen, %)



## MAIN PRODUCTS & SERVICES

Point-of-sale (POS) printers, including models for POS applications in the U.S. and Europe and for lottery ticket terminals for emerging markets. The segment also supplies card reader/writers for shopping point cards and other writable card media.

Micro audio components such as microphones, speakers, receivers and electronic buzzers. Also components used in mobile phones, an array of digital devices, vehicle alarms, vehicle navigation systems, and electronic toll collection (ETC) terminals.

CNC automatic lathes capable of high-precision, complex geometry machining (high-end, mid-range and single function models and support software for machine tools, etc.) These machine tools are used in the manufacture of components for automobiles, medical components, hard disk drives (HDD) and other devices.

Wristwatch components such as crowns and winding stems, medical components including dental implants and bone screws for orthopedic treatments, components for compact HDDs, car audio components and other products.

\* Operating income ratio is not calculated for the fiscal year ended February 2010 because all segments except for Special Products recorded a loss.