
STOCK INFORMATION

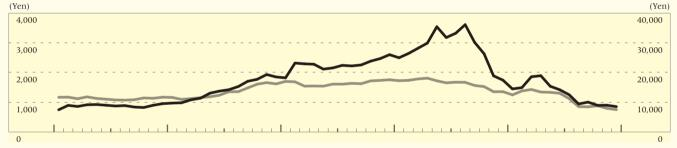
as of February 28, 2009

Common Stock	Authorized Issued	158,000,000 51,033,234	Stock Listing	First Section of the Tokyo Stock Exchange	
			Transfer Agent	Tokyo Securities Transfer Agent Co., Ltd.	
Paid-in Capital 12,721,939,515 yen		721,939,515 yen		2-6-2 Otemachi, Chiyoda-ku,	
				Tokyo 100-0004, Japan	
Number of Sharehole	ders	12,480			

COMPOSITION OF SHAREHOLDERS

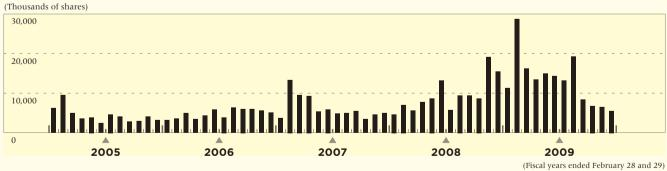


STOCK PRICE RANGE (TOKYO STOCK EXCHANGE)



- Closing Price of Star Micronics (Left) - Nikkei Stock Average (Right)

TRADING VOLUME



Notes: 1. This trading volume shows the monthly volume of trade on the Tokyo Stock Exchange. Each fiscal year starts in March and ends in February.
2. Stock prices of Star Micronics and the Nikkei Stock Average are based on a simple average of daily closing prices for each day of every month at the Tokyo Stock Exchange.

STOCK PRICE

(Yen)

				(Years ende	(Years ended February)	
Year	2005	2006	2007	2008	2009	
At year-end	981	1,801	2,540	1,701	830	
High	1,030	2,090	2,710	3,740	2,175	
Low	704	941	1,691	1,506	773	